The State of the Art in Muscadine Disease Management

Phillip M. Brannen

Extension Plant Pathologist -- Fruits
Plant Pathology Department
University of Georgia



2013 Southeast Regional Muscadine Grape Integrated Management Guide

Commodity Editor
Bill Cline (North Carolina State University)

Section Editors

Pathology; Bill Cline (North Carolina State University)

Entomology; Dan Horton (University of Georgia), Frank Hale (University of Tennessee)

and Hannah Burrack (North Carolina State University)

Weed Science; Wayne Mitchem and Katie Jennings (North Carolina State University)

Vertebrate Management; David Lockwood (University of Tennessee)

Grape Culture; Bill Cline (North Carolina State University) and Gerard Krewer (University of Georgia)

Pesticide Stewardship and Safety: Paul Smith (University of Georgia)

Calibration: Paul Sumner (University of Georgia)

Senior Editors

Phil Brannen (University of Georgia) Powell Smith (Clemson University)

Recommendations are based on information from the manufacturer's label and performance data from research and extension field tests.

Because environmental conditions and grower application methods vary widely, suggested use does not imply that performance of the pesticide will always conform to the safety and pest control standards indicated by experimental data.

This publication is intended for use only as a guide. Specific rates and application methods are on the pesticide label, and these are subject to change at any time. Always refer to and read the pesticide label before making any application! The pesticide label supercedes any information contained in this guide, and it is the legal document referenced for application standards.

Primary Southeastern Muscadine Diseases that Require Fungicide Applications

- Bitter Rot (Greeneria uvicola; syn. Melanconium fuligineum)
- Ripe Rot (Glomerella cingulata)
- Macrophoma Rot (Botryosphaeria dothidea)
- Black Rot (Guignardia bidwellii f. muscadinii)
- Powdery Mildew (Uncinula necator)
- Angular Leaf Spot (Mycosphaerella angulata)

Though muscadines are not generally as susceptible to diseases as Vinifera grapes, disease control is very important. Producers often "get by" with minimal spray programs in dry years, only to be "hammered" in wet years. Preventive spray programs are necessary.

Percent Infected Leaves or Fruit (Carlos Variety)

	Angular Leaf Spot	Bitter Rot	Powdery Mildew (fruit)	Macrophoma Rot	Black Rot (fruit)	Black Rot (leaf)
UTC	35	10	26	1	12	22
Sprayed	11	<1	<1	<1	<1	0

W. O. Cline and B. Bloodworth; 2001 Muscadine Disease Survey

Percent Infected Leaves or Fruit (Carlos vs. Noble Varieties)

	Angular Leaf Spot	Bitter Rot	Powdery Mildew (fruit)	Macrophoma Rot	Black Rot (fruit)	Black Rot (leaf)
UTC Noble	5	3	23	0	0	0
UTC Carlos	50	8	45	<1	21	32

W. O. Cline and B. Bloodworth; 2001 Muscadine Disease Survey










Angular Leaf Spot

(Mycosphaerella angulata or Cercospora brachypus)

- Great potential to limit yield in muscadine – not Vinifera.
- Defoliates the vine, and fruit development ceases (poor yield and quality).
- Mancozeb and Captan offer effective control.
- Applications made pre bloom (budbreak; some references say shoot extension) and on a 14-day schedule till late August.



Bitter Rot

(Greeneria uvicola)

- Infection occurs at shoot extension, during or shortly after bloom in the pedicel latent infection.
- Any tissue can be invaded, but mature, ripened fruit is most susceptible to full disease expression.
- Late season (bloom through preharvest) sprays are important. Major muscadine disease.



W. O. Cline; Muscadine Grape Diseases and Their Control



APS Press; Diseases of Small Fruits

Macrophoma Rot

(Botryosphaeria dothidea)

- Can be very destructive in muscadines.
- Not Macrophoma (Fusicoccum aesculi).
- Very little known about the epidemiology.
- Can be controlled by fungicide applications from bloom till harvest.



W. O. Cline; Muscadine Grape Diseases and Their Control

Ripe Rot

(Glomerella cingulata)

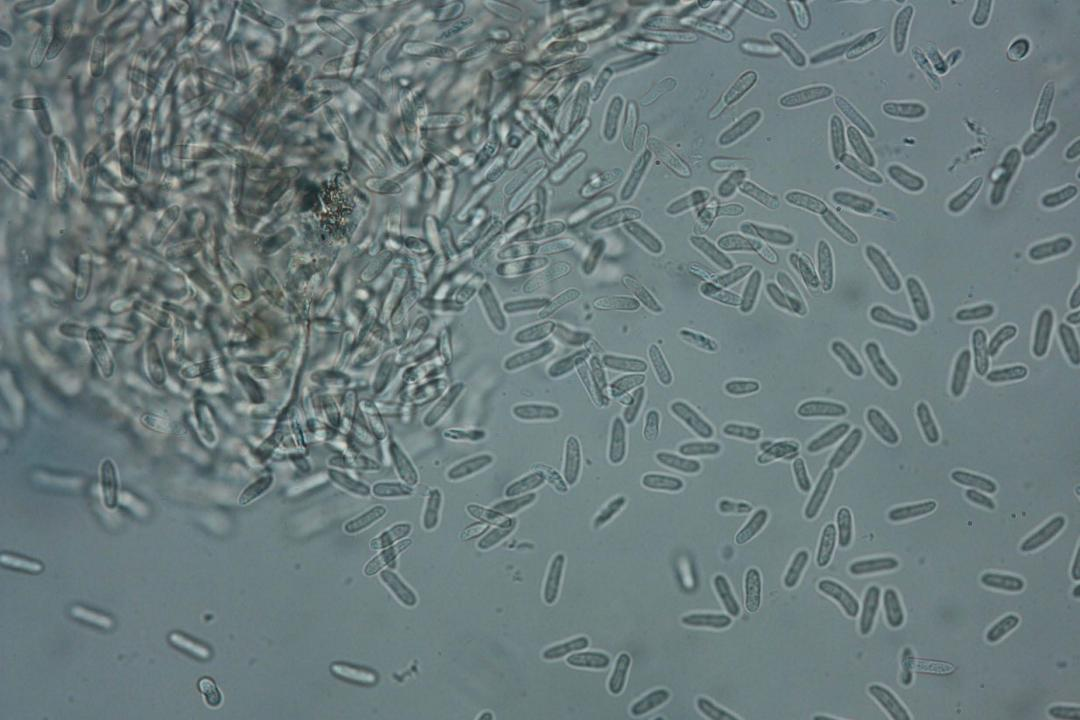
- Can infect at any stage of fruit development.
- Rots do not show up till fruit ripens.
- Controlled through normal fungicide program for black rot.



W. O. Cline; Muscadine Grape Diseases and Their Control



APS Press; Diseases of Small Fruits



Black Rot

(Guignardia bidwellii f. muscadinii)

- Major problem in bunch grapes.
- If muscadines are sprayed with standard fungicides (i.e. Maneb and Captan), this is generally not a major problem.
- Control with earlyseason applications.



APS Press; Diseases of Small Fruits

Powdery Mildew

(Uncinula necator)

- Attacks leaves, cluster stem, and fruit shortly after bloom.
- Infected fruit become "russetted" and may crack.
- Can also result in fruit drop and/or reduced size.



W. O. Cline; Muscadine Grape Diseases and Their Control

Table 3 - Muscadine Grape Disease Spray Program

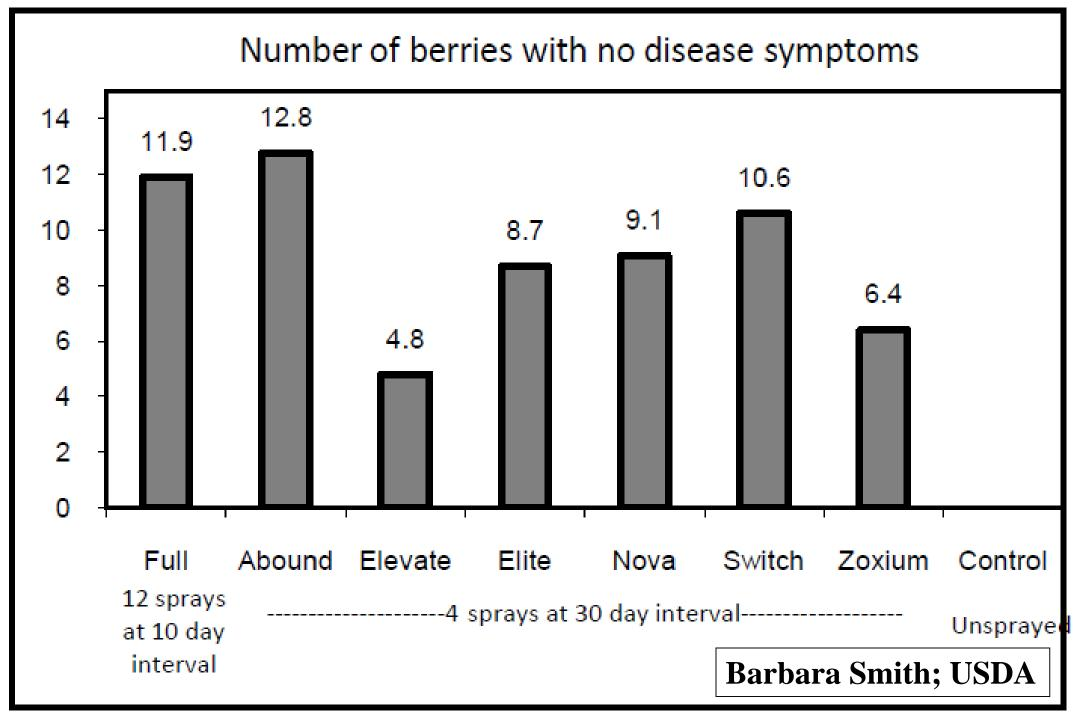
Application Time	Fungicide*	Amount/Acre	Remarks			
First, just before bloom	Mancozeb	2 - 3 lb				
	or Captan 50WP	3 lb				
Second, just after bloom and fruit set	Nova 40W or	1.2 - 2 oz	Do not omit application. Important for reducing bitter			
	Abound	11 - 15 oz	rot and other fruit infections.			
Continue at 14-day intervals	Nova 40W or Abound	Above Rates	Use shorter application intervals during rainy periods. Extend application interval if conditions do not favor disease development.			
Preharvest sprays beginning 6 to 8 weeks before harvest	Captan 50WP or	3 lb	Necessary for berry rot control. Shorten application			
	Nova 40W or Abound	Above Rates	interval to 7 to 10 days if rainy conditions exist during berry maturation. Pay attention to days until harvest.			

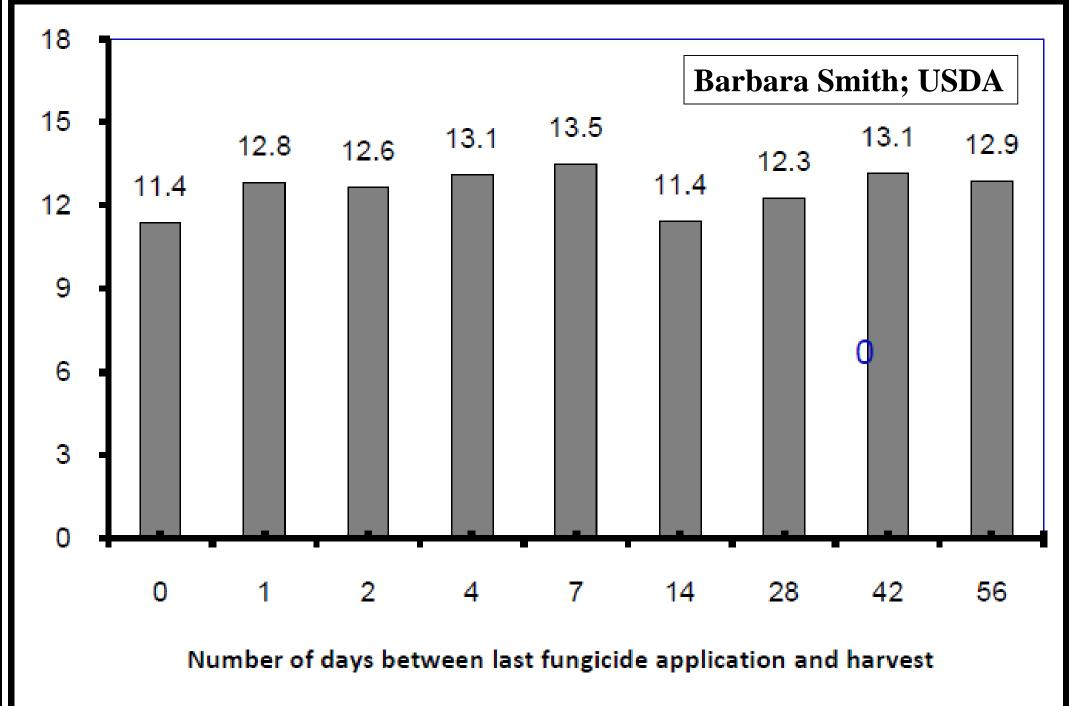
Minimum days from last application until harvest:

Nova – (14); Captan – (0); Mancozeb – (66); Abound – (14)

Fungicides – the short version

- Alternate Nova with Captan, apply every 2 wks from Mid-May through August
- Where ripe rot is a problem, replace
 Captan with Abound, Pristine or Flint
- Use enough water for adequate coverage
- ALWAYS READ AND FOLLOW THE
 LABEL!!
 Bill Cline; NCSU





Recommended Spray Schedule for Control of Berry Diseases

Begin fungicide applications at bud break – usually early to mid-May.

Continue applications at 10 – 14 day intervals alternating among three classes of fungicides such as Nova, Abound, and Elite.

It is important to alternate between fungicides with different modes of action to prevent the pathogens from becoming resistant to the fungicides.

Apply fungicides at a 10 day interval during rainy periods and at a 14 day interval during dry periods.

Fungicide applications may be discontinued two months before harvest.

If muscadines are being grown for juice it is not necessary to apply any fungicides to most cultivars because the berry rots are not severe enough to effect their yield or quality.

Barbara Smith; USDA

Efficacy of selected fungicides against diseases of muscadine grape ¹											
Fungicide	PHI (Pre- Harvest Interval)	Mode-of- Action (MOA) Grouping ²	FRAC code ³	Bitter rot	Powdery mildew	Ripe rot	Macro- phoma rot	Black rot	Sooty blotch	Dead arm	Angular leaf spot
Myclobutanil (Rally)	14 days	G	3	++2	++++	NA	+	++++	+++	???	++++
Thiophanate-methyl (Topsin- M)	7 days	В	1	++	+++	+	+	+++	+++	++	+++
Wettable Sulfur (Microthiol and other trade names)	1 day (re- entry)	Multi-site	M 2	NA	++++	NA	NA	NA	???	NA	NA
Pyraclostrobin + boscalid (Pristine)	14 days	C	7+11	+++	++++	++++	+++++	++++	+++++	++	++++
Kresoxim-methyl (Sovran)	14 days	C	11	+++	+++	+++	++	+++	+++	++	+++
Azoxystrobin (Abound)	14 days	C	11	+++	++++	++++	++++	++++	++++	++	++++
Trifloxystrobin (Flint)	14 days	C	11	+++	++++	++++	+++++	++++	+++++	++	+++
Ziram (Ziram)	21 days	Multi-site	M 3	++	++	+++	++	+++	+++	++	+++
Captan (Captan, Captec)	0 days (72 hrs re- entry)	Multi-site	M 4	++	++	++++	+++	+++	+++	++	+++
EBDCs (includes Maneb, Manex, Penncozeb, Manzate, Dithane M- 45)	66 days	Multi-site	M 3	+++	++	NA	++	+++	++	++	+++

NA = no significant activity, ??? = unknown activity; + = very limited activity, ++ = limited activity, +++ = moderate activity, ++++ = good activity, +++++ = excellent activity.

² Alternation of fungicides with different modes of action helps prevent the development of pest resistance to a particular class of fungicide. There is no benefit to alternating or tank-mixing fungicides with the same mode of action. Fungicides listed as "multi-site" are the least likely to be overcome by a resistant strain of a pathogen.

³ In addition to MOA grouping, the FRAC code also indicates fungicides that can be alternated to discourage pest resistance; alternate or tank-mix only those products having different FRAC codes.

Critical Periods for Achieving Control of Muscadine Diseases

Bitter Rot	During shoot extension, through bloom, and preharvest.				
Black Rot	During shoot extension, through bloom, and from fruit set until fruit is larger than ½ inch diameter.				
Ripe Rot	From cap fall until harvest.				
Macrophoma Rot	Last 6 weeks prior to harvest, especially 14 to 7 days before harvest, and immediately after a harvest but within the PHI before the next harvest.				
Angular Leaf Spot	From fruit set through fruit ripening, and possibly after harvest.				
Powdery Mildew	From fruit set through first hint of color change.				

Chen et al. in Muscadine Grapes; 2001.

Muscadine Fungicide Program Realities

- Muscadine is a grape, and it therefore benefits from registrations for bunch grapes.
- Generally, registrations for shared disease problems are limited to black rot and powdery mildew.
- Through control programs for black rot and powdery mildew, we obtain suppression/control of angular leaf spot, ripe rot, bitter rot, and Macrophoma rot.

Pierce's Disease

- Caused by Xylella fastidiosa.
- Not a major problem in muscadines.
- Infected vines have minimal symptoms or issues.
- Pride cultivar is highly susceptible, and can be killed.



Leaf scorch on susceptible Carlos variety.

Nematodes

- Generally not considered to be a problem on muscadines.
- Very limited research.

Viruses???

Crown Gall

- * Generally not considered to be as much of a problem as observed in wine grapes.
- * Associated with wire rubs and cold damage.



Winter Injury

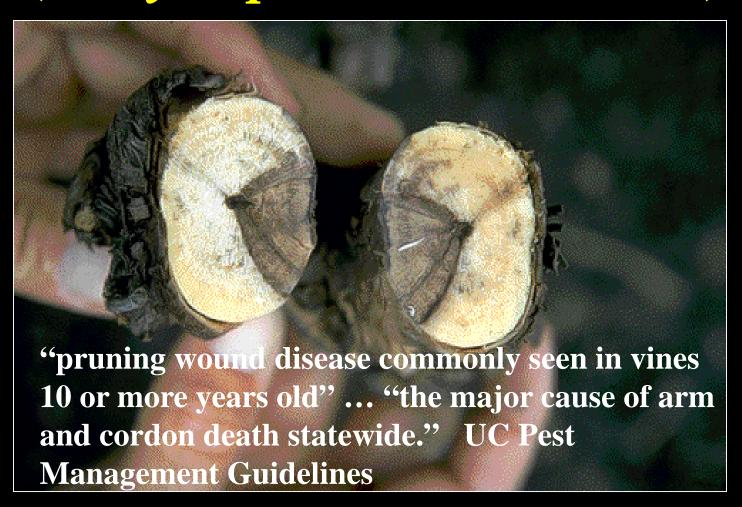
- Stress from overproduction may not allow vines to "harden off" quickly enough or to the degree we need for protection against winter injury.
- Duration of freezing temperatures may also have an impact on winter injury.







Grape Bot Canker (Botryodiplodia theobromae)



Grape Bot Canker (Botryodiplodia theobromae)

WHEN TO TREAT

As soon as possible after pruning.

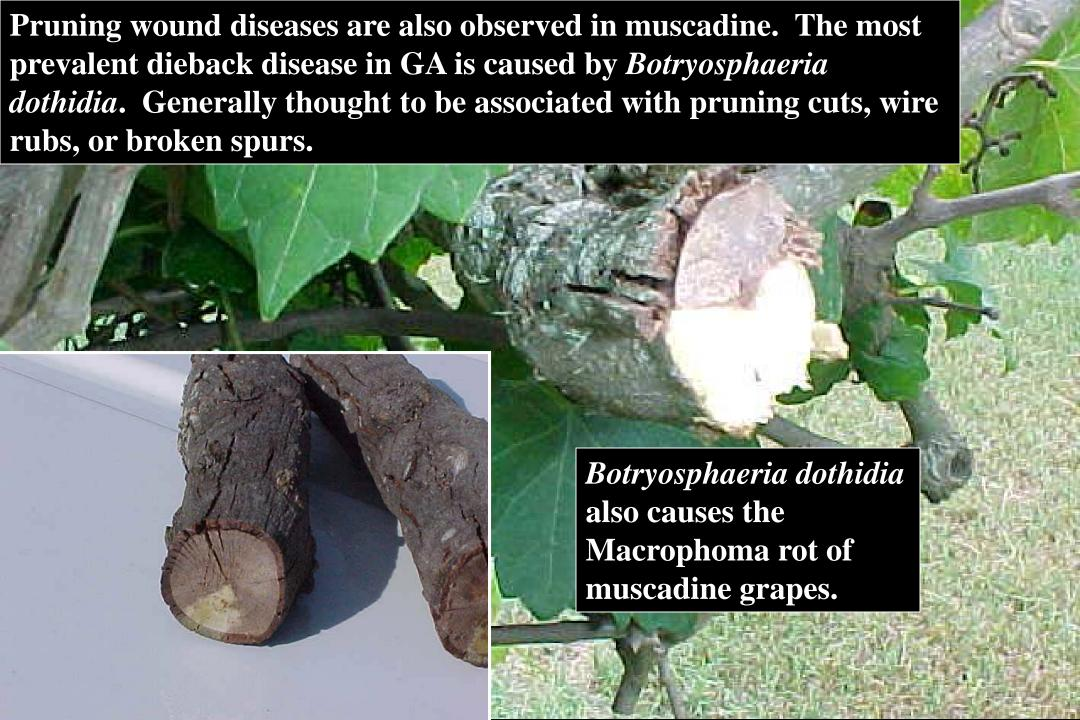
COMMENTS ON CONTROL


Pruning wounds provide an infection site. Thoroughly paint or hand spray pruning wounds with fungicide as soon as possible after pruning. Once infected, complete removal of canker is necessary. On older vines, doubling of spurs to replace lost spur positions and extensive cordon retraining is necessary to maintain production. Cultural practices, such as proper water and fertilizer management and good pruning techniques, designed to maintain vine vigor are necessary and will enable the vines to outgrow infections by this organism.



Pruning Wounds









Stress (drought, overproduction, and/or winter injury) can allow latent infections to become major infections of muscadine. Varieties differ in susceptibility.



Collapse of muscadines in the midseason as grapes start to mature.



Current Control Measures

- Following general pruning (Jan-Mar), spray pruning cuts with a compound such as Topsin M or Rally at the end of each day.
- If "dead arm" or "dieback" is observed, cut out the infected arm. Make the cut at least 8 inches below the canker. Sterilize the blades between cuts in a 10% bleach solution. Spray the cut with a fungicide.
- Maintain proper fertility and otherwise healthy vines.

Postharvest Disease Control

- Largely a "black hole" with limited information.
- Low temperatures (between 0° and 3.5 °C) with saturated relative humidity are generally recommended, but saturated conditions increase rots.
- As a general rule, muscadine fruit should be moved to market in refrigerated trucks (4°C) and sold within seven days of harvest.

Postharvest Disease Control

- Alternaria, Aspergillus, Botrytis, Fusarium, Penicillium, and Greeneria (very prevalent in storage) spp. have been reported.
- Torn stem scars are a major source of infection.
- Some producers have looked at use of Elevate (active only against Botrytis) as a preharvest treatment. Results???

Postharvest Disease Control

- Sulfur dioxide generators can be utilized, and they have been – with some success. However, damage to fruit is also possible.
- Ethylene oxide use has also been reported.
- Controlled atmosphere studies have been conducted.
- In general, the lack of research and costs have precluded use of these methods in muscadine grape storage.

